



# WMU 952 Chain actuator 500N 230V AC



230V

Rated voltage

Natural ventilation

### Description

- designed for surface mounting
- for comfort ventilation
- to be used with tophung, bottomhung, pivot and turning windows
- connection to existing electric installations as the window actuator runs on 230 VAC installations
- soft close function
- built-in electronic load switch-off/end stop
- electronic actuator with micro controller
- easy mounting

#### **Entrapment protection function**

The actuators are programmed to reverse if they encounter obstacles when closing.

#### Weather seals protection function

Integrated reverse function after closing to release pressure and ensure a prolonged life span of the window gaskets and air-thightness

Technical specifications			
Pressure force	500 N		
Tractive force	300 N		
Locking force	2000 N		
Chain stroke	400 mm		
Opening speed	8 mm/s		
Closing speed	8 mm/s		
Window types	Tophung, bottomhung, pivot and turning window Window size should be confirmed with the window supplier and WindowMaster		
Voltage	230 VAC ±10%, 50/60Hz, max. 50VA		
Insulation / earthing	the actuator is a double insulated class II product which means it will not require earth connection		
Current consumption	0.45 A		
Operating conditions	-5°C - +70°C max. 85% relative humidity (not condensing)		
Switch-on-duration	ED 20% (max. 3min. per 15min)		
Material	aluminium housing with stainless steel chain		
Colour	aluminium RAL 9006. RAL colours available at an additional price		
Size	42 x 57 x 605 mm (H x D x L)/( L= 605 + 18 = 623 mm incl. screws)		
Weight	2.43 kg		
IP rating	IP32		
Delivery includes	actuator with 5m cable and plug		
Note	We reserve the right to make technical changes		

Description of product code composition						
WMU 952	-1	G	XXX	S	01	
					Product version: 1	
				S = Standard cable		
			Stroke: 400 =		400mm	
		Color:	G=Grey			
Actuator variant: 1 = single						
Example of product code						

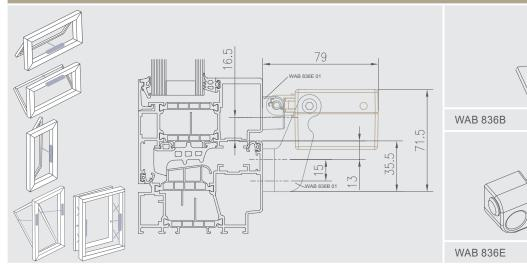
Example of product code

WMU 952-1G 400S 01

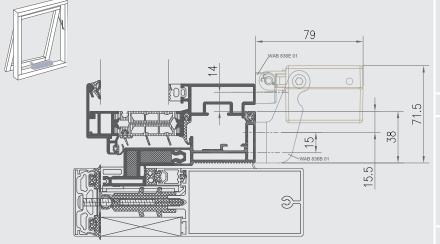
WMU 952 actuator, single synchronisation, Grey, S incl. cable, 400mm chain stroke, product version 1

Accessories	Item no.				
Actuator bracket for WMU 952	WAB 852A				
Actuator bracket for WMU 952	WAZ 852i				
Z-Bracket for inward opening windows	WAB 827				
Actuator bracket for WMU 952	WAB 836B				
Actuator bracket for WMU 952	WAB 836H				
Chain bracket for WMU 952	WAB 836E				
See separate product sheets for further information.					

## Installation suggestion 1 - Outward opening



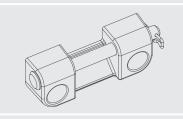
Installation suggestion 2 - Outward opening (friction hinge)





6

WAB 836B

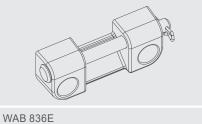


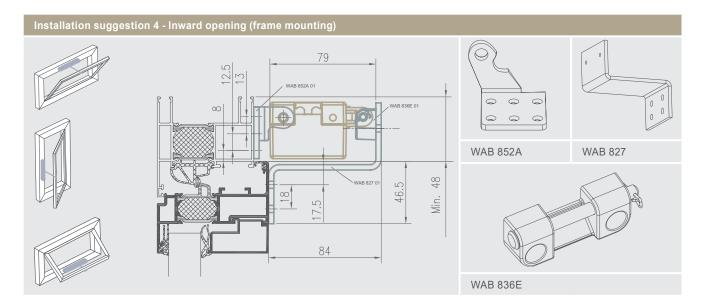
WAB 836E

Installation suggestion 3 - Inward opening (sash mounting) 30 2 Min. ₽ ∫∳ ¢ • റ റെ 44 0 72.5

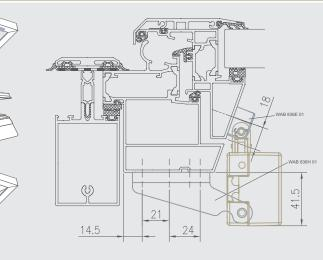


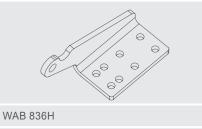
WAB 852i

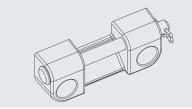




#### Installation suggestion 5 - Outward roof opening

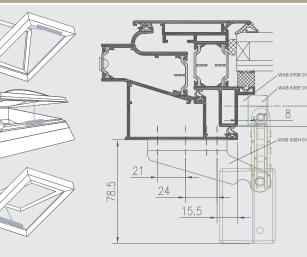


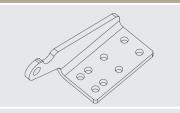




WAB 836E

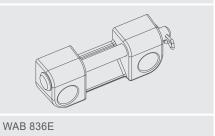
#### Installation suggestion 6 - Outward roof opening





WAB 836H

15.5



# Chain actuator 500N 230V AC

Lenght incl. screws.

